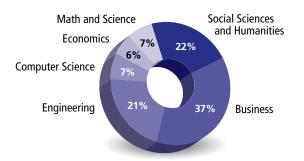
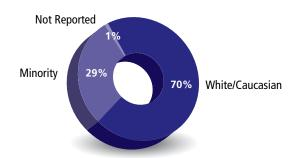


Student Profile: Class of 2016 Entering class size 104 Average age 30 24-49 Range of ages Average years of work experience 6.78 Range of years of work experience 0-21 630 Average GMAT Average undergraduate GPA 3.34 69% Men Women 31% Domestic students 88% International students 12%

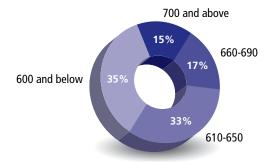
UNDERGRADUATE MAJORS



ETHNICITY OF DOMESTIC STUDENTS



CLASS OF 2016 GMAT RANGE







Student Survey Results Evening 2016	
Married	52%
Partner/Significant other	22%
Children	23%
Average number of children	1.75
Applied only to UW Foster Evening MBA	77%
Applied to other MBA Programs	23%
How many miles do you commute to campus?	
0-1 mile	2%
1-5 miles	50%
6-10 miles	8%
11-15 miles	16%
12-20 miles	10%
20+ miles	14%
Financial sponsorship by employer	32%
(partial or full)	
Are you using financial aid to	56%
support education?	
Management role before MBA?	33%
Average years of management experience	4.8

2013-2014 Evening MBA Tuition	
Annual tuition rate	\$22,332

Evening Class Stats

Average class size of 1st and 2nd year core

Average class size of 2nd and 3rd year electives

Total number of Evening MBA students

Credits required to complete program

FOR ADMISSION INFORMATION CONTACT

MBA PROGRAM OFFICE
MICHAEL G. FOSTER SCHOOL OF BUSINESS
UNIVERSITY OF WASHINGTON

334 Dempsey Hall Box 353223

Seattle, WA 98195-3223

PHONE: 206.543.4661
TOLL-FREE: 1.866.778.9622
FAX: 206.616.7351
EMAIL: mba@uw.edu



